RINI SNEAK IP44

80

INSTALLATION INSTRUCTIONS | DECEMBER 2022

MR16

220-240

N L

220-240V

N L

fixture 0

fixture 01

LN

fixture 02

Single connection

Multiple connection

fixture 01

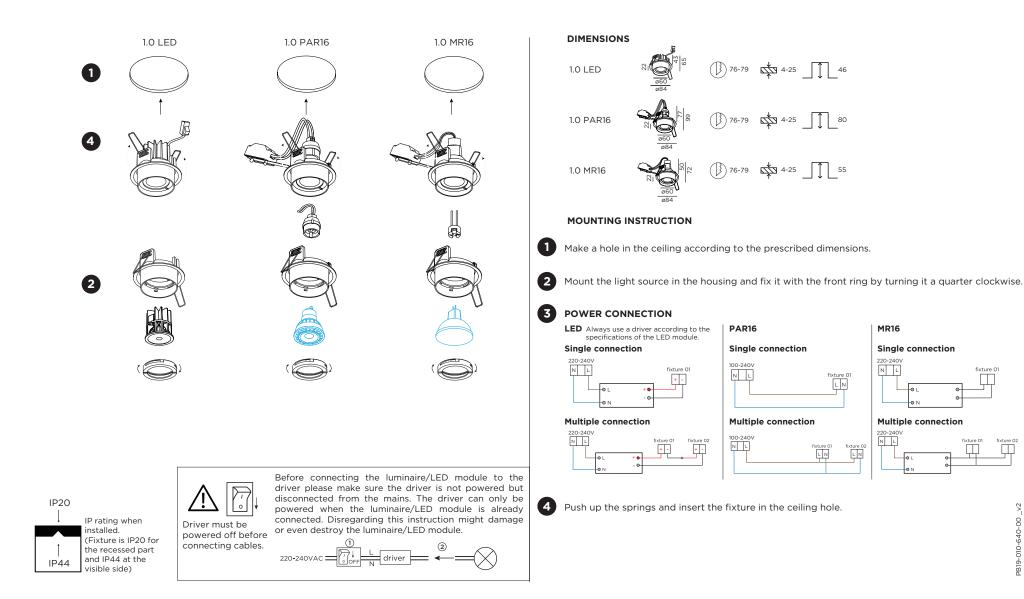
fixture 0

 \square

1

fixture Of

Π



WEVER & DUCRÉ

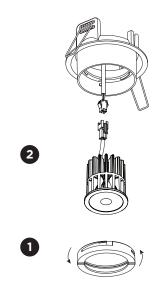
LIGHTING

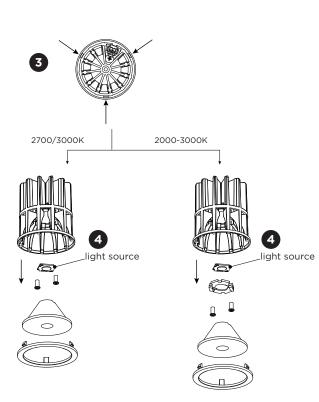
PB19-010-640-00 _v2 WEVER & DUCRÉ BV

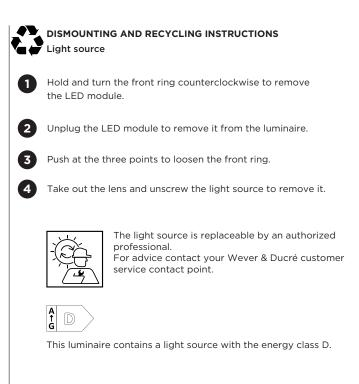
Spinnerijstraat 99/21, 8500 Kortrijk, Belgium weverducre.com

RINI SNEAK IP44

INSTALLATION INSTRUCTIONS | DECEMBER 2022









2