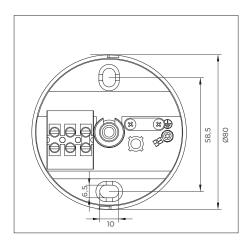
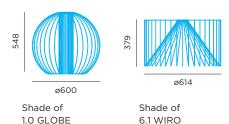
WIRO SUSPENDED with steel wire

INSTALLATION INSTRUCTIONS | APRIL 2023



This suspension set can be applied to several Wiro shades. Such as:



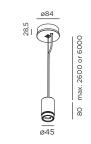


WEVER & DUCRÉ

LIGHTING



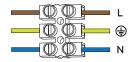
DIMENSIONS



WIRO SUSPENSION SINGLE with steel wire

MOUNTING INSTRUCTION

- Remove the cover of the mounting base by turning counter clockwise and mount the base on the ceiling with screws (screws are not included).
- 2 POWER CONNECTION
 Connect to 220-240V.



Mount the ceiling cover back on the ceiling base by aligning the clips in the groove and turning clock wise.